Canadian Medical Education Journal

Review Papers and Meta-Analyses

Prevalence of intimidation, harassment, and discrimination among resident physicians: a systematic review and meta-analysis

Prévalence de l'intimidation, du harcèlement et de la discrimination parmi les médecins résidents : une revue systématique et méta-analyse

Anees Bahji,^{1,2} Josephine Altomare¹

¹Department of Psychiatry, Queen's University, Ontario, Canada

²Department of Public Health Sciences, Queen's University, Ontario, Canada

Previously published ahead of issue December 9, 2019; published March 16, 2020

CMEJ 2020 11(1) e97-e123 Available at http://www.cmej.ca

© 2020 Bahji, Altomare; licensee Synergies Partners

https://doi.org/10.36834/cmej.57019

This is an Open Journal Systems article distributed under the terms of the Creative Commons Attribution License (<u>http://creativecommons.org/licenses/by/2.0</u>) which permits unrestricted use, distribution, and reproduction in any medium, provided the original work is properly cited.

Abstract

Background: The aim of this study was to establish the prevalence of intimidation, harassment, and discrimination (IHD) reported by resident physicians during their training, to identify factors associated with reported IHD, and to identify adverse sequalae associated with IHD.

Methods: This review followed the PRISMA guidelines. Eight electronic databases were searched for cross-sectional studies reporting the prevalence of IHD among resident physicians. Prevalence estimates were pooled across studies using random-effects meta-analysis, with variance stabilization using Tukey double arcsine transformation. Heterogeneity was assessed with forest plots, the *I*² statistic, subgroup analyses, and multivariate meta-regression.

Results: 52 cross-sectional studies were included in the meta-analysis. The overall pooled prevalence of IHD was 64.1% (95% confidence interval [CI], 51.0-77.1). Verbal, physical, and sexual IHD were the most common forms of IHD reported by residents. Training status (55.5%), gender (41.7%), and ethnicity (20.6%) were the most commonly cited risk factors for IHD. The most common sources of IHD were relatives/friends of patients, nurses, and patients (cited by 50.7%, 47.8, and 41.7%, respectively).

Conclusions: The prevalence of IHD among resident physicians is high and associated with multiple negative outcomes, including burnout. Despite the availability of multiple anti-IHD interventions, reports of IHD appear to be rising in many residency programs.

Correspondence: Anees Bahji, MC PGY5, Department of Psychiatry, Queen's University MSc Candidate, Department of Public Health Sciences, Queen's University, Abramsky Hall, Room 328, 21 Arch Street, Kingston, ON, Canada K7L 3N6; tel: 613 533-6000 ext. 33355; fax: 613 533-6388; email: 0ab104@queensu.ca

Résumé

Objectif : Cette étude visait à établir la prévalence de l'intimidation, du harcèlement et de la discrimination (IHD) signalés par les médecins résidents pendant leur formation, à déterminer les facteurs associés au signalement del'IHD et à identifier les effets néfastes associés à l'IHD.

Méthodes : Cette revue a suivi les lignes directrices de la méthode PRISMA sur les revues systématiques et les métaanalyses. Nous avons utilisé huit bases de données électroniques pour trouver des études transversales ayant fait état de la fréquence des comportements d'IDH parmi les médecins résidents. Les estimations sur la prévalence de l'IHD ont été obtenues sur la base de méta-analyses d'effets randomisés, avec une la stabilisation de la variance grâce à la double transformation arcsine de Tukey. L'hétérogénéité a été évaluée qualitativement à l'aide de graphiques en forêt et quantitativement en utilisant la statistique l², des analyses de sous-groupes et la métarégression multivariée.

Résultats : 52 études transversales ont répondu aux critères d'inclusions. L'ensemble des prévalences regroupées d'IHD était de 64,1 % (95 % IC, 51.0-77.1). Les formes verbales, physiques et sexuelles étaient les IHD les plus fréquemment signalées par les résidents. Le niveau de formation (55,5 %), le sexe (41,7 %) et l'ethnicité (20,6 %) étaient les trois facteurs de risque les plus couramment cités concernant l'IHD.. Les sources les plus communes de l'IHD étaient les parents/amis des patients, les infirmières et les patients (cité par 50,7 %, 47,8 % et 41,7 %, respectivement).

Conclusions : La prévalence de l'IDH auprès des médecins résidents est élevée et associée à plusieurs conséquences négatives, notamment l'épuisement professionnel. Malgré la disponibilité de plusieurs interventions anti-IHD, les signalements d'IDH semblent être à la hausse dans plusieurs juridictions.

Background

The Canadian human rights commission defines intimidation, harassment, and discrimination (IHD) as unwanted physical or verbal behaviours that are offensive or humiliating, which can occur on the basis of race, religion, sex, age, disability, or other grounds.¹ Specifically, intimidation refers to the use of authority to inappropriately influence behaviour.² Harassment is defined as unwelcome or vexatious conduct that occurs on the basis of the perceived status of the target, be it ethnicity, gender, sexual orientation, age status, or other attributes.^{3,4} Discrimination denotes to the unjust or prejudicial treatment of different categories of people.5 In learning environments, IHD often induces fear or anxiety in the learner, causing generally detrimental effects on the learner's ability to succeed.⁶

In recent years, the deleterious impacts of IHD on medical trainees across all stages of training have been recognized internationally.⁷ The psychiatric sequelae of exposure to IHD have been particularly well studied, with a recent systematic review finding that IHD increased the risk anxiety disorders, sleep disorders, eating disorders, posttraumatic stress disorder, and suicide attempts by three to 16-fold –

regardless of sex or age.⁸ Therefore, IHD appears to be associated with an increased prevalence of psychopathology as well as specific patterns of psychopathology.^{9,10}

IHD also has negative impacts on learning and educational outcomes among medical trainees, with recent studies showing that trainees are less likely to pursue a medical speciality that they perceive to be particularly hostile.² Exposure to IHD during training also influences a trainee's academic trajectory because it affects their ability to communicate, concentrate, and collaborate.^{11,12}

Medical students and resident physicians are especially vulnerable to IHD for a number of reasons.¹³ As trainees are learners who are dependent on their supervisors and senior residents for promotion through the medical education system, this creates a power gradient, which sets the stage for IHD.¹⁴ In medicine, IHD behaviours are often rationalized as 'rites of passage' or 'beneficial to training'¹⁵ —not unlike the role of distorted cognition in initiating and maintaining cycles of sexual abuse and assault.¹⁶ Similarly, a number of cultural factors within medicine that discourage reporting of IHD and encourage victimization have contributed to the

phenomenon of "whistleblowing" within medicine.^{14,17-21}

In response to mounting criticism,^{14,18,22-24} multiple professional organizations, including the Royal College of Physicians and Surgeons of Canada, the Canadian Medical Association, Resident Doctors of Canada, the American Medical Association, and the World Medical Association, have published position papers denouncing IHD in medicine.^{13,25-29} Several Canadian medical schools, including Queen's University, Memorial University of Newfoundland, and the University of Manitoba, have developed IHD policy statements and imposed IHD reporting protocols.³⁰⁻³² These documents provide examples and definitions of IHD, outline informal and formal emphasizing resolution processes, while confidentiality, fairness, and transparency.^{10,30,33}

Despite these efforts, there is evidence that IHD continues, and may even be on the rise within medicine.⁶ National surveys conducted by Resident Doctors of Canada in 2012 and 2018 identified that 73% and 78.2% of Canadian residents, respectively, reported at least one instance of IHD during residency, showing a 5% increase over this six-year span.^{34,35} While these estimates may also reflect decreased barriers to reporting, particularly as many surveys are kept anonymous, the effectiveness of anti-IHD infrastructure is unclear.^{14,18,22-24}

Previous reviews have described IHD across different Canadian medical education settings. In 2014, Karim and Ducherer reported that between 45% and 93% of residents reported at least one instance of IHD during residency.^{6,36} In another study, two Canadian family medicine programs reported that 33.7% of trainees had experienced IHD during residency.² In another survey, 36% of neurosurgery residents reported IHD during their training.³⁷ Internationally, nearly 50% of surveyed medical students, residents, and fellows report experiencing or witnessing at least one form of IHD during their training in the United Kingdom, United States, Japan, Nigeria, and Canada.^{6,12,36,38}

A prior, comprehensive systematic review conducted in 2014 by Fnais and colleagues³⁶ found that the pooled prevalence for IHD among any medical trainee was 59.4% (n = 51 studies, 38,353 trainees, 95% confidence interval [CI]: 52.0%-66.7%). Among residents, the authors' estimate of IHD was 63.4% (n = 19 studies, 11,193 residents, 95% CI: 53.6%-73.2%). The authors reported that residents cited gender discrimination as the most common form of abuse (n = 3 studies, 1,315 residents, prevalence: 66.6%, 95% CI: 58.7%-74.5%), followed by verbal harassment (n = 12 studies, 9,867 residents, prevalence: 58.2%, 95% CI: 45.5%-70.9%). Among residents, the least common form of IHD was racial discrimination (n = 3 studies, 3,261 trainees, prevalence: 26.3%, 95% CI: 24.2%-28.3%). Heterogeneity was significant across these studies.

Allied health professionals, including nurses,^{39,40} physician assistants,⁴¹ home health aides,⁴² and social workers,⁴³ have also experienced high rates of IHD. Converging sources of data suggest that IHD is not limited to North America or to medical trainees specifically, but may represent a larger, and more systemic issue that affects medicine on the whole.

Several factors related to IHD research make it an intrinsically difficult topic to study by way of metaanalysis. The overreliance on cross-sectional surveys (prone to recall bias) and the subjective nature of IHD terminology (often utilizing overlapping definitions) increase heterogeneity between studies, limiting the extent to which results can be pooled. Still, several previous reviews have pooled the available IHD literature^{2,6,8,33,36,38} by collapsing multiple forms of IHD, several groups of trainees, and countries or regions, often due to the limited number of studies identified by any individual review. While the review done by Fnais and colleagues³⁶ is the most comprehensive to date, there are opportunities to expand their findings by identifying more residentspecific studies. This may in turn enable additional subgroup analyses, greater description of betweenstudy heterogeneity, and an improved understanding of the contextual factors involved in IHD among residents.

Therefore, the objective of the study was to establish the prevalence of IHD reported by resident physicians during their training, to identify factors associated with reported IHD, and to identify adverse sequalae associated with IHD.

Methods

Ethics

Research ethics board approval and consent procedures were waived as this study was a metaanalysis of publicly available studies.

Search strategy

A systematic review protocol was developed with the support of an experienced research librarian using the Preferred Reporting Items for Systematic Reviews and Meta-Analyses (PRISMA) guidelines.44 Medical Subject Headings (MeSH) and free-text searches related to IHD among resident physicians were used to search the following seven electronic databases: PubMed, MEDLINE, EMBASE, PsycINFO, CINAHL, Allied and Complementary Medicine (AMED), and the Cochrane Library. The following MeSH terms were used when searching MEDLINE: "Internship and Residency," "Resident," "Medical Residency," "Intimidation and Harassment." We searched each database from inception to August 1, 2018, with an updated search conducted on May 28, 2019. Specific definitions and examples of IHD are described in Appendix A, while the detailed search strategies for each database are described in Appendix B. The reference lists of included studies and reviews were scanned for additional articles. The ProQuest database of dissertations and theses was also searched for relevant grey literature to supplement findings from published studies.45,46

Eligibility criteria

English-language studies reporting the prevalence of self-reported IHD among resident physicians—or those where the prevalence could be computed using raw data reported by the studies—were eligible for inclusion in this review. If studies reported data on other groups (such as staff physicians, medical students, or allied health practitioners), residentspecific data were extracted. No restrictions were placed on geographic location, stage of training, type of residency program, date of dissemination, or subtype of IHD.

Outcome measures

Outcome measures were defined *a priori* for consistency with previous reviews of IHD.^{6,36} The primary outcome was the prevalence of IHD. Secondary outcomes included:

- Sources of IHD (staff physicians, residents, medical students, patients, relatives of patients, nurses, and other staff)
- Risk factors for IHD (gender, training status, sexual orientation, ethnicity, culture, language, and other factors)
- Reporting of IHD (awareness, reporting rates, perceived barriers to reporting)
- Impacts of IHD (general satisfaction, quality of life, self-rated mental health, mental health screening)
- Proposed resources or solutions to IHD (education, training, policies, infrastructure, supports, wellness, access to an ombudsperson, access to a physician or counsellor, and career or other forms of advice)

Crude prevalence estimates were determined by dividing the total number of residents reporting IHD—overall or by subtype—by the total number of survey respondents. For example, if 10 from a total of 50 survey respondents reported sexual harassment, the prevalence of sexual harassment from that particular study was calculated as 20%.

Selection of studies

Both authors screened all articles for inclusion using a two-stage process, supported by Rayyan, a webbased systematic review software.⁴⁷ During the first stage, articles were excluded on the basis of title and abstract. Articles deemed relevant by either author progressed to the second stage, where full text versions of all articles were screened against the eligibility criteria. All disagreements were resolved by consensus.

Data extraction and management

A data collection sheet was developed in Microsoft Excel; study coding variables are described in Appendix C. Both authors independently collected data, and discrepancies were resolved by consensus. If there were multiple companion publications reporting on data from the same population, only the most recent analysis was considered. Across studies, prevalence was usually reported as percentages or proportions. Missing data were not included.

Assessment of risk of bias in included studies

To assess study quality, the Risk of Bias tool (RoBT) for prevalence studies developed by Hoy and colleagues⁴⁸ was used because of its use in other meta-analyses of prevalence studies,49-52 its high interrater reliability, 53,54 previous validation, 55,56 and simplicity.55,56 This RoBT consists of ten items addressing four domains of bias and an eleventh summary risk of bias item (described in Appendices F and G). The four domains of bias assess external and internal validity using forced choice responses (yes/no). Each "yes" received a score of 1, while "no" responses received a scored of 0: the total possible score was ten. "Low" risk of bias was defined as scoring 0 to 2 points, "moderate" was defined as 3 or 4 points, while "high" was defined as 5 or more points.⁴⁹⁻⁵² Both authors independently scored studies using the RoBT; all disagreements were resolved by consensus. Inter-rater agreement was quantified with the kappa coefficient.⁵⁷ Kappa was 0.83, indicating moderate-high agreement across raters.

Statistical methods

All analyses were conducted using the Open Meta Analyst.⁵⁸ IHD prevalence estimates were pooled using a random-effects model, generating an overall prevalence and accompanying 95% confidence intervals [CIs]. Statistical heterogeneity was assessed using tau², Q, and l^2 and with forest plots.⁵⁹ To stabilize variance across proportions and percentages, the arcsine transformation was applied, which allowed the sampling distribution to better approximate a normal distribution.⁶⁰⁻⁶² Leave-oneout meta-analysis was applied as a method of sensitivity testing to measure the robustness of the results.63-65

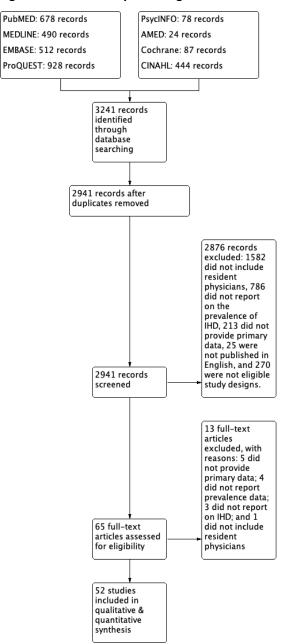
Results

Results of the search

The literature search yielded 2,941 unique citations (Figure 1). From these, 2,876 were excluded because they did not include resident physicians (n = 1,582), did not report IHD (n = 786), did not provide primary data (n = 213), were not published in English (n = 25), or were not eligible study designs (n = 270). The remaining 65 records were obtained and reviewed in full. Reasons for exclusion at the full-text review stage

included that the study did not provide primary data (n = 5), did not report IHD (n = 3), did not report prevalence or risk factors of IHD (n = 4), or did not include resident physicians (n = 1). A total of 52 cross-sectional studies fulfilled the inclusion criteria for this meta-analysis.

Figure 1:	PRISMA	study flo	ow diagram
-----------	--------	-----------	------------



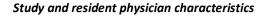


Table 1 describes study and participant characteristics. Most studies were conducted in the United States (44%, n = 23), Canada (21%, n = 11), or the United Kingdom (13%, n = 7).

Table 1. Study characteristics

Study	Year	Country	Survey	Source	Target
Acik et al.	2008	Turkey	Mailed	First University Medical University	All Turkish medical schools
Al-Shafaee et al.	2013	Oman	Electronic	Sultan Qaboos University	All training centres in the Oman Medical Specialty Board
Alimohammadi et al.	2013	Iran	In-person	Shahid Besheshti University Medical School	Central hospitals in Tehran, Mashhad, Ahwax, and Tabriz
Baldwin et al.	1996	USA	Mailed	Rush Primary Care Institute	Senior residents at 10 regionally distributed US medical schools
Baldwin et al.	1997	USA	Mailed	American Medical Association	Senior residents at 10 regionally distributed US medical
Baldwin et al.	1994	USA	Mailed	(AMA) Rush Medical College	schools All 2 nd residents in the AMA National Database (10% random
Barlow & Rizzo	1997	USA	Mailed	Wright Patterson Air Force	sample) Cohort of surgical residents from the AMA National Databan
Behnam et al.	2011	USA	Electronic	Base West Virginia University	Cohort of emergency residents from the AMA National
Black et al.	1994	USA	In-person	Washington University School	Database Child psychiatry residents at three training hospitals
Cours at al	1001	Canada	Mailad	of Medicine	All Canadian residence programs outside of Quebes
Carr et al.	1991	Canada USA	Mailed Electronic	University of Toronto	All Canadian residency programs outside of Quebec National sample of residents and fellows
Chadaga et al. Chaimowitz &	2016	Canada	Mailed	Advocate Health Care McMaster University	All Canadian residency programs outside of Quebec
Moscovitch	1331	Canada	waneu	includater on versity	
Cohen & Patten	2005	Canada	Electronic	Universities of Calgary & Alberta	All Members of Professional Association of Residents of Alberta
Cohen et al.	2008	Canada	Electronic	Resident Doctors of Canada	All Canadian residency programs outside of Quebec
Cook et al.	1996	Canada	Mailed	McMaster University	Residents in 7 Training Programs at McMaster University
Crutcher et al.	2011	Canada	Mixed	Universities of Calgary and Alberta	All family medicine graduates from the two universities
Daughterty et al.	1998	USA	Mailed	American Medical Association	All 2 nd residents in the AMA National Database (10% random sample)
Deringer & Caligor	2014	USA	Electronic	New York University School of Medicine	All psychiatry resident at New York University School of Medicine
Dvir et al.	2001	USA	Electronic	University of Massachusetts Medical School	All programs enrolled in the APA Leadership Fellowship
Fink et al.	1991	USA	Mailed	Institute of Pennsylvania Hospital	11 residency training programs in Pennsylvania
Finucane & O'Dowd	2005	Ireland	Mailed	Medical Council of Ireland	All interns with Irish Addresses in the Irish Medical Council Database
Fnais et al.	2013	Saudi Arabia	In-person	King Saudi University College of Medicine	National Guard Hospitals in Riyadh, Jeddah, and Al-Ahsa'a
Gray	1989	USA	Mailed	University of Southern California	All psychiatric trainees at a county hospital
Hoosen & Callghan	2004	UK	Mailed	Penn Hospital	All Psychiatric Trainees in the West Midlands
Hostiuc et al.	2014	Romania	Electronic	Carol Davila University of Medicine	Residents across all specialties doing their bioethics module/rotation
Judy & Veselik	2009	USA	Electronic	Loyola University Medical Centre	Residents at all training levels from 25 pediatric programme:
Keeley et al.	2005	UK	Mailed	Glasgow Royal Infirmary	All junior residents in National Health Service trusts
Komaromy et al.	1993	USA	Mailed	University of California, San Francisco	All internal medicine residents at San Francisco General Hospital
Kozlowska et al.	1997	Australia	Mailed	Noval North Shore Hospital	All New South Wales Trainees
Li et al.	2010	USA	Mailed	Jacobi Medical Center	Sample of 10 EM Residency Programs in New York City
Mackin	2001	UK	Telephone	St. Mary's Hospital	75 pediatric trainees across 3 regions in the UK
McNamara et al.	1995	USA	Mailed	Medical College of Pennsylvania	American Board of Emergency Medicine
Milstein	1987	USA	Mailed	Indiana University School of Medicine	All enrolled internal medicine residents
Milstein et al.	1987	USA	Mailed	Indiana University School of Medicine	All psychiatry residents at Indiana University School of Medicine
Morgan & Porter	1999	UK	Mailed	St. George's Hospital Medical School	Random Sample of all psychiatric trainees across all NHS Trusts
Nagata- Kobayashi et al.	2009	Japan	In-person	International Medical Center of Japan	All trainee physicians at 37 Japanese Hospitals
Ogunsemi et al.	2010	Nigeria	In-person	Olabisi Onabanjo University Hospital	Association of Resident Doctors of the Nigerian Teaching Hospital
Paice & Smith	2009	UK	Electronic	Postgraduate Medical Education & Training	All of the trainee doctors in national educationally-approved posts
Paice et al.	2004	UK	Electronic	London Deanery	Doctors in training in London North of the Thames
Pieters et al.	2005	Belgium	Mailed	Flemish Training Committee for Psychiatry	Random sample of all psychiatric trainees from Dutch- speaking Belgium
Quine	2002	υκ	Mailed	University of Kent at Canterbury	1000 Trainee Physicians enrolled in the British Medical Association

Resident Doctors	2011	Canada	Electronic	Residents Doctors of Canada	All Canadian residency programs outside of Quebec
of Canada				(RDoC)	
RDoC	2012	Canada	Electronic	RDoC	All Canadian residency programs outside of Quebec
RDoC	2013	Canada	Electronic	RDoC	All Canadian residency programs outside of Quebec
RDoC	2018	Canada	Electronic	RDoC	All Canadian residency programs outside of Quebec
Recupero et al.	2005	USA	Mailed	Brown University Medical School	All medicine residents at four affiliated teaching hospitals
Ruben et al.	1980	USA	In-person	University of Southern California	All psychiatry residents at the University of Southern California
Schnapp et al.	2016	USA	In-person	Mount Sinai Hospital Ichan School of Medicine	All emergency residents training in New York City
Schwartz & Park	1999	USA	Mailed	State University of New York Health Science	Random sample of all psychiatric trainees in accredited AMA programs
Vaninevald et al.	1996	Canada	Mixed	McMaster University	13 of 16 Canadian Internal Medicine Programs
Vukovic et al.	1996	USA	Mailed	Family Health Care of Wadsworth	All female family practice trainees in the AMA Database
Walter et al.	2003	Australia	Mailed	Central Sydney Area Health Service	All nationally registered psychiatric trainees

All studies were conducted between 1980 and 2018, and the number of residents per study ranged from 31 to 50,240 (see Appendix D). Only seven studies were conducted in-person, while the remaining 45 studies were conducted by mail or electronically; however, all studies obtained data directly from respondent.

The population of residents varied substantially across the included studies (see Appendix D). A total of 63,378 respondents were included across all studies (48% female). The overall rate of response was 51% (63,378/125,343), while the mean response rate per study was 64% (standard deviation [SD], 22%). Respondents were distributed across all postgraduate training levels (24% in postgraduate year 1 [PGY1], 47% in PGY2, 23% in PGY3, 5% in PGY4, and 1% in PGY5 or higher). 37% of studies (n = 19) surveyed all specialties, 29% (n = 15) focused on Psychiatry only, 8% (n = 4) surveyed Emergency Medicine residents exclusively, and 4% (n = 2) studied Internal Medicine trainees and Family Medicine trainees, respectively.

Types and sources of IHD among resident physicians

The types of IHD reported by studies included physical (73%), verbal (63%), sexual (52%), work-aspunishment (19%), academic (17%), and revocation of privileges (12%). Forty-four studies (85%) reported on at least one source of IHD (range: 1–7). In order of decreasing frequency, the most common sources were relatives/friends of patients (cited by 50.7% of respondents), nurses (47.8%), patients (41.7%), consultants/attending physicians (39.0%), other residents (35.8%), medical students (10.6%), and other staff (9.5%).

Risk factors for IHD among resident physicians

Sixteen studies (32%) reported one or more risk factors for IHD (range: 1-6). In order of decreasing frequency, the most common risk factors were training status (cited by 55.5% of respondents), gender (41.7%), ethnicity (20.6%), culture (9.9%), sexual orientation (2.5%), and language (2.3%).

Methodological quality

Among the 52 studies, 37 (71%) recruited a nationally representative sample population. However, only ten (19%) used a random sample to obtain a truly representative sample of the average resident physician. Eighteen studies (35%) used a validated survey instrument. All but two studies used the same mode of data collection for all study respondents.^{66,67} Forty-seven studies (90%) provided definitions and example of IHD for respondents; the remaining five studies intentionally excluded IHD definitions to promote completion of the survey without restraint. Forty-one studies (79%) had a survey response rate greater than 50%.

The majority of studies did not provide full demographic descriptions of their resident populations. For example, 13 (25%) studies did not report the sex distribution of respondents, 29 (56%) did not report the whereabouts of the residents' training, 20 (39%) did not report the residents' year of training, and 37 (71%) did not report the residents' age distribution. None of the studies controlled for age or gender to improve the comparability of results across studies.

Meta-analysis of IHD prevalence among resident physicians

Table 2 describes the pooled prevalence estimates for IHD. The pooled prevalence for any form IHD during residency training was 64.1% (52 studies; 63,378 residents; 95% CI: 51.0-77.1%; l^2 = 99.96%, Figure 2).

Residents reported verbal harassment (cited by 61.5% of respondents) as the most common form of IHD, followed by physical (30.0%), sexual (28.0%), work as punishment (26.9%), academic (26.5%), loss of privileges or opportunities (9.5%), and retaliation (4.8%). Heterogeneity was significant across these studies.

		No. of Studies	Sample Size (n)	Prevalence	95% CI	l ²
Types						
	Overall	52	22,549	64.1%	51.0-77.1	99.9
	Verbal	34	15,987	61.5%	47.0-75.9	99.9
	Sexual	28	2,927	28.0%	20.6-35.4	99.8
	Physical	39	4,621	30.0%	22.6-37.5	99.7
	Work as punishment	11	2,302	26.9%	6.9-46.9	99.9
	Academic	9	896	26.5%	15.3-37.7	98.9
	Loss of privileges	6	285	9.5%	6.2-12.0	88.2
	Retaliation	4	78	4.8%	1.9-7.6	84.0
	Other types	8	1,243	23.5%	11.5-35.5	99.6
	Repeated	7	1,025	52.1%	32.3-72.0	98.9
Sources						
	Staff Physicians	28	10,371	39.0%	30/5-47.4	99.8
	Nurses	21	6,471	47.8%	26.0-69.6	100.0
	Residents	24	6,002	35.8%	8.9-62.6	100.0
	Medical Students	5	506	10.6%	3.2-18.0	98.7
	Patients	22	8,739	41.7%	34.3-49.2	99.9
	Families/relatives	4	1,072	50.7%	28.6-72.8	99.1
	Other staff	13	1,155	9.5%	7.1-12.0	98.0
Basis/Ris	sk Factors					
	Gender	9	1860	41.7	22.7-60.6	99.5
	Training status	1	599	55.5	52.5-58.5	N/A
	Sexual orientation	4	310	2.5	0.5-4.6	84.4
	Ethnicity	8	1955	20.6	13.2-28.1	98.9
	Culture	4	156	9.9	5.1-14.6	91.8
	Language	3	31	2.3	0.6-4.0	75.2
	Another basis	5	561	26.2	4.7-47.7	99.5

CI = confidence interval

 l^2 = measure of statistical heterogeneity (higher indicates greater heterogeneity)

Other types = any other form of IHD reported by residents that was not consistent with one of the other categories (e.g., economic abuse)

Other staff = any other source of IHD from employees that were not staff physicians or nurses (such as administrators, housekeeping, or clerical staff)

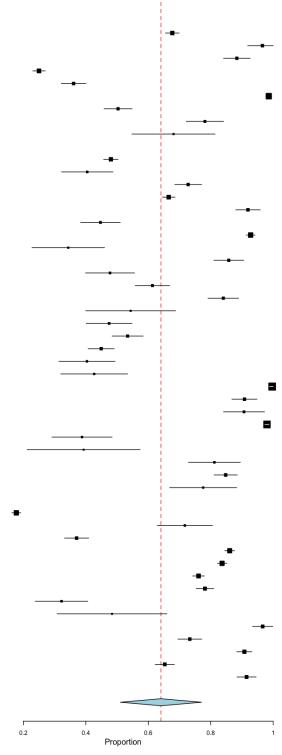
Post hoc subgroup analyses

Post hoc subgroup analyses were conducted to identify trends in the prevalence of IHD. There were no statistically significant differences in the prevalence of IHD in studies using national, local, or regional samples of residents, or in studies that provided definitions of IHD (relative to those that did not). However, IHD was more prevalent among female residents compared to male residents (p < 0.05) and amongst residents of visible minorities (including Asian, Middle Eastern, or Black residents) relative to Caucasian residents (p < 0.05). However, neither the proportion of female respondents nor the response rate to the survey were significantly associated with the overall prevalence of IHD in meta-regression.

Figure 2: Meta-analysis of prevalence of overall Intimidation, Harassment, and Discrimination across all studies.

Studies	Estimate (9	5% C.I.)	Ev/Trt	
Acik et al. 2008	0.677 (0.655	, 0.699)	1159/1712	
Al-Shafaee et al. 2013	0.966 (0.919		56/58	
Alimohammadi et al. 2013	0.884 (0.841		190/215	
Baldwin et al. 1994	0.250 (0.230	- ,	456/1825	
Baldwin et al. (II) 1996	0.361 (0.321		206/571	
Baldwin et al. (III) 1997	0.986 (0.976		563/571	
Barlow & Rizzo 1997	0.503 (0.458		239/475	
Behnam et al. 2011	0.781 (0.722	, 0.841)	143/183	
Black et al. 1994	0.681 (0.548		32/47	
Carr et al. 1991	0.067 (0.039	, 0.095)	21/314	
Chadaga et al. 2016	0.480 (0.457		860/1791	
Chaimowitz & Moscovitch 1991	0.404 (0.322	, 0.487)	55/136	
Cohen & Patten 2005	0.728 (0.685		302/415	
Cohen et al. 2008	0.665 (0.645	, 0.686)	1330/1999	
Cook et al. 1996	0.919 (0.880	, 0.958)	171/186	
Crutcher et al. 2011	0.447 (0.383	, 0.510)	105/235	
Daughterty et al. 1998	0.928 (0.914	, 0.942)	1185/1277	
Deringer & Caligor 2014	0.344 (0.227	, 0.460)	22/64	
Dvir et al. 2001	0.858 (0.810	, 0.906)	175/204	
Fink et al. 1991	0.477 (0.399		74/155	
Finucane & O'Dowd 2005	0.613 (0.558		184/300	
Fnais et al. 2013	0.840 (0.791		179/213	
Gray 1989	0.543 (0.400	, 0.687)	25/46	
Hoosen & Callghan 2004	0.475 (0.401		84/177	
Hostiuc et al. 2014	0.534 (0.484	, 0.584)	205/384	
Judy & Veselik 2009	0.449 (0.407	, 0.491)	243/541	
Keeley et al. 2005	0.404 (0.313	, 0.494)	46/114	
Komaromy et al. 1993	0.427 (0.320	, 0.534)	35/82	
Kozlowska et al. 1997	0.997 (0.988	, 1.000)	157/157	
Li et al. 2010	0.908 (0.868	, 0.949)	178/196	
Mackin 2001	0.907 (0.841	, 0.973)	68/75	
McNamara et al. 1995	0.980 (0.974	, 0.987)	1739/1774	
Milstein 1987	0.388 (0.291	, 0.484)	38/98	
Milstein et al. (II) 1987	0.393 (0.212	, 0.574)	11/28	
Morgan & Porter 1999	0.812 (0.729	, 0.895)	69/85	
Nagata-Kobayashi et al. 2009	0.848 (0.811	, 0.885)	301/355	
Ogunsemi et al. 2010	0.776 (0.669	, 0.883)	45/58	
Paice & Smith 2009	0.097 (0.094	, 0.100)	3233/33329	-
Paice et al. 2004	0.177 (0.163	, 0.192)	484/2730	-
Pieters et al. 2005	0.717 (0.628	, 0.806)	71/99	
Quine 2002	0.370 (0.332	, 0.409)	220/594	
RDoC 2011	0.861 (0.845	, 0.877)	1576/1831	
RDoC (II) 2012	0.836 (0.821	. ,	1928/2305	
RDoC (III) 2013	0.761 (0.742	, 0.780)	1503/1975	
RDoC (IV) 2018	0.782 (0.754		655/838	
Recupero et al. 2005	0.322 (0.238	, 0.406)	38/118	
Ruben et al. 1980	0.484 (0.308	,	15/31	
Schnapp et al. 2016	0.966 (0.934		115/119	
Schwartz & Park 1999	0.733 (0.695		379/517	
Vaninevald et al. 1996	0.908 (0.884		493/543	
Vukovic et al. 1996	0.653 (0.622		598/916	
Walter et al. 2003	0.915 (0.884	, 0.946)	290/317	

Overall (I^2=9996 %, P< 0.001) 0.641 (0.510, 0.771) 22549/63378



IHD among psychiatry residents

Table 3 outlines the IHD characteristics among psychiatry residents. The overall response rate among psychiatry residents was 41.0% (15 studies; N = 2,377/5,794, n = 15 studies), while the average response rate per study was 68%. The pooled prevalence of IHD among psychiatry residents was

59.5% (95% CI: 0.393-0.796, $l^2 = 99.7\%$). The most common types of IHD reported by psychiatry residents was verbal (66.4%; n = five studies), physical (46.0%; n = 12 studies), and sexual (39.5%; n = 4 studies). The most common sources of IHD reported by psychiatry residents were patients (57.1%; n = 12 studies) followed by staff physicians (29.5%; n = 2 studies).

		No. of Studies	Sample Size (n)	Prevalence	95% CI	l ²
Types						
	Overall	15	2377	59.5%	39.3-79.6	99.7
	Verbal	5	701	66.4%	56.9-75.8	88.8
	Sexual	4	225	39.5%	6.7-72.3	99.4
	Physical	12	692	46.0%	20.8-71.3	99.5
	Repeated	3	305	41.3%	-1.0-83.7	99.7
Sources						
	Staff Physician	1	77	8.9%	4.5-13.4	23.2
	Patients	1	1167	21.7%	15.2-28.1	98.2

CI = confidence interval

*I*² = measure of statistical heterogeneity (higher indicates greater heterogeneity)

Reporting of IHD

The pooled prevalence of reporting awareness of how to report IHD incidents was 41.0% (N = 2311/4416; n = 7 studies; 95% Cl = 20.8-61.1%; l^2 = 99.548%), while the pooled rate of reporting of IHD incidents was only 26.9% (N = 2080/9155; n = 9 studies; 95% Cl = 16.2-35.2%; l^2 = 99.747%). The top barriers to reporting were fear of retaliation, that residents believed they could handle the incident on their own, that they believed the IHD incident was not significant enough to warrant reporting, that reporting would not improve the situation, or a lack of awareness of reporting infrastructure.

Impact of IHD

Twenty-four studies (46%) reported the impact of IHD on residents, including self-reported psychological sequelae (n = 13), positive screening for common mental health disorders (n = 4), measures of overall life satisfaction (n = 4), self-report of subjective feelings of safety at work (n = 2), and overall disruption in residents' ability to work (n = 2). The majority of psychological sequelae of IHD reported by residents was negative and harmful, including perceived hostility at work, increasing emotionality, anger, frustration, burnout, diminished resilience, increased substance abuse (as a maladaptive coping mechanism for stress), anxiety, depression, fear, and feelings of inadequacy. 75.4% (N = 2142/2789; n = 4 studies; 95% CI = 71.6-79.2%; I^2 = 66.3%) reported their general quality of life to be "good" or "very good" on a 5-point Likert scale, suggesting that respondents were generally resilient to the effects of IHD. However, 45.0% (N = 949/2789; n = 4 studies; 95% CI = 5.9-84.2%; I^2 = 99.8%) indicated their mental health to be "Fair" or "Poor" on a 5-point Likert scale.

Proposed resources and solutions to IHD

Most studies reported proposed resources and potential solutions to IHD. These included IHD education and training (90%; n = 47 studies); anti-IHD policies, infrastructure, or administrative changes (83%; n = 43 studies); access to supports, such as friends, family, and program directors (35%; n = 18 studies); participation in wellness activities (23%; n = 12 studies); access to an ombudsperson (13%; n = 7); support and counselling from their family physician (13%; n = 7 studies); access to psychological therapy or a psychiatrist (15%; n = 8 studies); access to career support or advice (12%; n = 6 studies); and access to financial support or advice (12%; n = 6 studies).

Sensitivity analysis

Heterogeneity was significant across these studies; however, the prevalence estimates across metaanalyses were robust to the leave-out-one test of significance.

Discussion

Summary

The present study provides an updated systematic review and meta-analysis on the prevalence of IHD among resident physicians. To the best of our knowledge, this review is the largest to specifically focuses on IHD among resident physicians, including 63,378 trainees in total.

The pooled prevalence of IHD was 64.1% (95% CI, 51.0-77.1). Verbal, physical, and sexual IHD were the most commonly reported forms of IHD. Training status (55.5%), gender (41.7%), and ethnicity (20.6%) were the most commonly reported perceived risk factors for IHD. The most common sources of IHD were relatives/friends of patients, nurses, and patients themselves (reported by 50.7%, 47.8, and 41.7%, respectively).

Residents described several negative effects of IHD including poorer overall mental health, lower quality of life, and decreased satisfaction with work. Residents frequently screened positive for multiple psychiatric disorders, including depression, anxiety, substance abuse, and suicidality. However, residents also proposed several potential resources and solutions for addressing IHD, including education about IHD, decreasing barriers to reporting IHD, and increasing access to supports.

IHD among psychiatry residents

Although the overall prevalence of IHD among psychiatry residents (59.5%) was similar to the overall mean (64.1%), the prevalence of sexual IHD (39.5%) and physical IHD (46.0%) were significantly higher (*p* < 0.05). Although the latter may be due to the overrepresentation of violence-focused studies among psychiatry trainees, the former may relate to the unique characteristics of the psychiatric discipline, which we attempt to explain here.

Several studies have shown that the ways in which residents and medical students experience psychiatry training is different than in other specialties, which may extend to experiences of IHD during training.⁶⁸⁻⁷⁰ However, the available literature exploring the nature of the learning and training environment in psychiatry is controversial, with one study suggesting that perceptions and personal experiences of IHD within the psychiatric learning environment are low.⁷¹

Previous studies have consistently demonstrated elevated rates of IHD among psychiatry trainees relative to other trainee groups.^{36,72-74} This is likely related to unique power differentials,²⁴ which may be driven by prejudicial views toward the discipline of psychiatry that disproportionately sensitize trainees to IHD.⁷⁵ Factors related to compassion fatigue and burnout may also be more common among psychiatry trainees given the empathic demands of their work and vicarious exposure to IHD.⁶⁹ Psychiatrists are also paid the least among medical specialties—a systematic factor that is outside of the immediate control of most physicians.⁷⁶⁻⁷⁸ As IHD is considered a major risk factor for burnout, with a 2016 national survey of Canadian psychiatry residents finding that 21% reported symptoms of burnout, IHD encounters appear to play a critical role in psychiatry resident experiences of burnout.79

Heterogeneity of results

A major source of heterogeneity in our meta-analysis arose from variations in the type of IHD terminology-including specific definitions or examples-used across studies. Although the majority of studies (90.4%) provided definitions, five⁸⁰⁻⁸⁴ intentionally did not in order to limit the restraint on respondents. However, the presence of IHD definitions was not associated with IHD prevalence. Among the studies incorporating IHD definitions, the majority used terminology that were based on how the respondent perceived IHD, rather than objective criteria. For example, most studies included "uncomfortable propositions of a sexual nature" and "unwanted sexual banter" under "sexual harassment", so respondents that perceived sexually themed interactions as unwanted would respond positively to such questions.

Significance of findings

This review indicates that IHD is a highly prevalent phenomenon among residents of most specialties. Specific risk factors that may increase vulnerability to IHD among resident physicians are not consistently defined in the academic literature. However, this review found that female residents and those belonging to visible minorities were at greater risk.

While the culture of medicine and residents' lack of control over their schedules have been previously cited as the biggest barriers to seeking mental health care,⁸⁵ it remains unclear if these factors extend to vulnerability to IHD. However, studies of IHD in other professions may be relevant in defining the vulnerability profile of IHD within medicine. Among army soldiers, personality traits, such as "negative femininity"-which reflects extreme passivity-and "negative masculinity"-which includes antisocial characteristics-were both positively correlated with unwanted sexual experiences among male and female soldiers.⁸⁶ Similarly, students who underestimated their own likelihood of being sexually assaulted were at greater risk compared to their peers.87

Still, vulnerable targets may be less obvious in the medical workplace. Medical students, residents, fellows, postdoctoral fellows and junior faculty are dependent on their superiors for recommendation letters, evaluations, opportunities, mentorship, among other reasons.²³ Residents who have experienced IHD during their training frequently report disappointment with the effectiveness of existing anti-IHD infrastructure,⁶⁷ fear of reprisal and retaliation, and identify numerous barriers to reporting IHD.³³

Comparison to other reviews

The prevalence estimates of the present metaanalysis are consistent with prior IHD reviews.^{36,88,89} Fnais and colleagues found that 63.4% of residents had experienced at least one form IHD during their training.³⁶ Karim and Duchcherer found that the prevalence of IHD in residency varied between 45% and 93%.⁶ Huang and colleagues found that discrimination occurred in 22.4% of surgeons and surgery trainees [95% CI = 14.0-33.9%]; however, as this was a pooled estimate of medical students, residents, fellows, and staff, it is not directly comparable to our study's estimate, which is exclusive to residents. Interestingly, one of the component studies in the Huang meta-analysis found that among surgical residents only, rates of bullying varied from 11.5-82.5%.

Although the general findings of our study are consistent with IHD literature,^{14,18,22-24} IHD prevalence appears to be higher among residents than staff physicians. However, among staff physicians, IHD prevalence is highly variable. For example, in a recent survey of radiologists, only 10% of respondents reported sexual harassment,⁹⁰ while a recent survey

of all Australasian surgeons found that 49.2% reported experiencing bullying, discrimination and sexual harassment behaviours.⁹¹

Our study's findings are also consistent with reports of high prevalence of IHD in non-medical institutions of higher learning. For example, nearly 30% of college students have previously reported sexual harassment during their education.²² This finding lends support to the trans-institutional nature of academic IHD.⁹²⁻⁹⁵

Limitations

As our study is a meta-analysis of cross-sectional surveys, issues of selection and information bias are especially relevant. For example, given that the overall response rate was only about 50%, there is a high possibility of selection bias if the non-responders were significantly different than the responders with respect to their experience of IHD. Furthermore, as surveys were based on self-report and required the respondent to recall the duration of their residency experience, this also introduces a high chance of recall bias.

Most surveys included in the meta-analysis provided definitions of IHD. While this may improve the consistency of reporting within a study, definitions were inconsistently used across studies, and may have restricted respondents in how they interpreted their personal experiences of IHD; however, we did not identify a significant difference in IHD prevalence between studies that used definitions and those that did not. Given the subjective nature of IHD, additional factors, such as social desirability, confidentiality, and fear of reprisal, may have influenced the ability of respondents to truthfully complete the surveys.

Although we included all types and kinds of IHD, there were a limited number of studies reporting certain risk factors for IHD, such as training status, which was only reported by one study. However, this one risk factor was found to be highly cited (by 55.5% of respondents), suggesting training status is a significant risk factor for IHD.

Despite inclusion of a grey literature source, the majority of eligible studies identified by this review were published, English-language studies of resident physicians based in the United States, Canada, and the United Kingdom. Therefore, the generalizability of our findings may be limited to these populations.

While all postgraduate year residents were included, 71% were in their first two years, and only a minority of respondents from postgraduate year three or onwards were represented. This is potentially significant as the experiences of more senior residents may be different from more junior trainees.

As our meta-analysis synthesized surveys across decades and across countries, this may have introduced additional heterogeneity in the results. Literature on the reporting of various forms of IHD has suggested that rates of reporting of IHD are on the rise.^{10,96-98} Demographic differences in resident populations, such as greater representation of women^{99,100} and minority groups,^{101,102} may have contributed to increasing rates of IHD reporting in more recent studies compared to older ones.¹⁰³

Strengths

Our study has a number of strengths. First, our metaanalysis is up to date, including several recent studies from 2018 and onwards. Second, our study is comprehensive, synthesizing 52 studies, 63,378 respondents, and multiple medical specialties. Third, our inclusion of all types, sources, and risk factors for IHD enables a rich and thorough discussion about trends in IHD among residents. Fourth, our focus on diverse secondary outcomes including reporting measures, impact measures, and potential solutions to IHD, allows our study to unique contribute to the available literature on IHD among resident physicians, and IHD in medicine.

Future directions

While IHD continues to be a highly prevalent and serious issue for resident physicians, there is hope that a future without IHD in medicine is possible.¹⁰⁴⁻¹⁰⁷ Future research should explore the efficacy of anti-IHD interventions, such as education or policy change, on the overall prevalence of IHD.

Conclusion

Our study achieved its proposed aim of establishing the prevalence of IHD among resident physicians, IHD risk factors, and potential sources and solutions to IHD. Despite growing recognition of IHD in medical education, the responses of the medical and medical education systems and organizations to IHD has been inadequate. Given the high rates and severe consequences of IHD, it is disappointing that the situation remains unchanged after many years. However, we end our study with a call to action—that future researchers identify effective intervention and prevention strategies to reduce IHD and its sequelae

Conflicts of interest: The authors have no financial or other conflicts of interest to disclose.

Funding: No sources of internal or external support provided.

Acknowledgements: We would like to thank Ms. Sandra Halliday (Research Librarian at Queen's University's Bracken Health Sciences Library) for her support in designing the search strategy for the systematic review.

References

- Canadian Human Rights Commission. What is Harassment? [Internet]. What is Harassment? 2019 Available from: <u>https://www.chrcccdp.gc.ca/eng/content/what-harassment-1</u> [Accessed Oct 5, 2019]
- Crutcher RA, Szafran O, Woloschuk W, Chatur F, Hansen C. Family medicine graduates' perceptions of intimidation, harassment, and discrimination during residency training. *BMC Med Educ*. 2011 Oct 24;11:88 <u>https://doi.org/10.1186/1472-6920-11-88</u>
- Government of Canada. Ontario Human Rights Code [Internet]. 2014 Available from: <u>https://www.ontario.ca/laws/view</u> [Accessed Jun 8, 2018].
- Ontario Human Rights Commission. 5. Antiharassment and anti-discrimination policies [Internet]. Ontario Human Rights Commission. 2012 Available from: <u>http://www.ohrc.on.ca/en/policy-primer-guidedeveloping-human-rights-policies-and-procedures/5anti-harassment-and-anti-discrimination-policies [Accessed May 20, 2018].
 </u>
- Abbey S, Charbonneau M, Tranulis C, Moss P, Baici W, Dabby L, et al. Stigma and discrimination. *Can J Psychiatry Rev Can Psychiatr*. 2011 Oct;56(10):1–9.
- 6. Karim S, Duchcherer M. Intimidation and harassment in residency: a review of the literature and results of the 2012 Canadian Association of Interns and Residents National Survey. *Can Med Educ* J. 2014 Dec 17;5(1):e50-7. https://doi.org/10.36834/cmej.36667
- 7. Sweeney A, Filson B, Kennedy A, Collinson L, Gillard S. A paradigm shift: relationships in trauma-informed

mental health services. *Bjpsych Adv.* 2018 Sep;24(5):319-33. https://doi.org/10.1192/bja.2018.29

- Chen LP, Murad MH, Paras ML, Colbenson KM, Sattler AL, Goranson EN, et al. Sexual abuse and lifetime diagnosis of psychiatric disorders: systematic review and meta-analysis. *Mayo Clin Proc.* 2010 Jul;85(7):618-29. https://doi.org/10.4065/mcp.2009.0583
- Schnapp BH, Slovis BH, Shah AD, Fant AL, Gisondi MA, Shah KH, et al. Workplace violence and harassment against emergency medicine residents. *West J Emerg Med.* 2016 Sep;17(5):567-73. <u>https://doi.org/10.5811/westjem.2016.6.30446</u>
- Binder R, Garcia P, Johnson B, Fuentes-Afflick E. Sexual harassment in medical schools: the challenge of covert retaliation as a barrier to reporting. *Acad Med J Assoc Am Med Coll*. 2018 May 22; https://doi.org/10.1097/ACM.00000000002302
- Rosenstein AH, O'Daniel M. Impact and implications of disruptive behavior in the perioperative arena. J Am Coll Surg. 2006 Jul;203(1):96-105. https://doi.org/10.1016/j.jamcollsurg.2006.03.027
- Broad J, Matheson M, Verrall F, Taylor AK, Zahra D, Alldridge L, et al. Discrimination, harassment and nonreporting in UK medical education. *Med Educ*. 2018;52(4):414-26 https://doi.org/10.1111/medu.13529
- Resident Doctors of Canada. Intimidation & harassment prevention [Internet]. 2016 Available from: <u>https://residentdoctors.ca/areas-of-</u><u>focus/intimidation-harassment-prevention</u> [Accessed May 31, 2018]
- Phillips SP, Webber J, Imbeau S, Quaife T, Hagan D, Maar M, et al. Sexual harassment of canadian medical students: a national survey. *EClinicalMedicine*. 2019 Jan 1;7:15-20. https://doi.org/10.1016/j.eclinm.2019.01.008
- Musselman LJ, MacRae HM, Reznick RK, Lingard LA. "You learn better under the gun": intimidation and harassment in surgical education. *Med Educ*. 2005 Sep;39(9):926-34. <u>https://doi.org/10.1111/j.1365-2929.2005.02247.x</u>
- O Ciardha C, Ward T. Theories of cognitive distortions in sexual offending: what the current research tells us. *Trauma Violence Abuse*. 2013 Jan;14(1):5-21. <u>https://doi.org/10.1177/1524838012467856</u>

- 17. Jagsi R. Sexual harassment in medicine #MeToo. N Engl J Med. 2018 Jan 18;378(3):209-11. https://doi.org/10.1056/NEJMp1715962
- Launer J. Sexual harassment of women in medicine: a problem for men to address. *Postgrad Med J.* 2018 Feb 1;94(1108):129-30. <u>https://doi.org/10.1136/postgradmedj-2018-135554</u>
- Berman Z, Assaf Y, Tarrasch R, Joel D. Assault-related self-blame and its association with PTSD in sexually assaulted women: an MRI inquiry. *Soc Cogn Affect Neurosci.* 2018 Sep 4;13(7):775-84. https://doi.org/10.1093/scan/nsy044
- Bolsin S, Pal R, Wilmshurst P, Pena M. Whistleblowing and patient safety: the patient's or the profession's interests at stake? J R Soc Med. 2011 Jul;104(7):278-82. <u>https://doi.org/10.1258/jrsm.2011.110034</u>
- Rhodes R, Strain JJ. Whistleblowing in academic medicine. J Med Ethics. 2004 Feb 1;30(1):35-9. https://doi.org/10.1136/jme.2003.005553
- Wood L, Hoefer S, Kammer-Kerwick M, Parra-Cardona JR, Busch-Armendariz N. Sexual harassment at institutions of higher education: prevalence, risk, and extent. J Interpers Violence. 2018 Aug 3;886260518791228. https://doi.org/10.1177/0886260518791228
- Bates CK, Jagsi R, Gordon LK, Travis E, Chatterjee A, Gillis M, et al. It Is Time for Zero Tolerance for Sexual Harassment in Academic Medicine. *Acad Med*.2018 Feb 1;93(2):163-5. <u>https://doi.org/10.1097/ACM.00000000002050</u>
- Ward-Peterson M, Chang W. #MeToo and #TimesUp in academic medicine. Acad Med [Internet]. 2018 Aug 1 93(8). https://doi.org/10.1097/ACM.00000000002278
- 25. American Medical Association. *Anti-harassment policy* H-140.837 [Internet]. 2017 Available from: <u>https://policysearch.ama-</u> <u>assn.org/policyfinder/detail/Anti-</u> <u>Harassment%20Policy%20H-</u> <u>140.837?uri=%2FAMADoc%2FHOD.xml-H-</u>
 - <u>140.837.xml</u> [Accessed Jun 8, 2018].
- 26. Resident Doctors of Canada. *Optimizing a Positive Work Environment by Addressing Intimidation & Harassment*. 2015.
- Canadian Medical Association. *Policy statement:* physician health and wellbeing [Internet]. 1998 Available from: <u>http://policybase.cma.ca/dbtw-wpd/PolicyPDF/PD98-04.pdf</u> [Accessed Mar 1, 2019].
- 28. World Medical Assocation. WMA the world medical association-wma statement on bullying and

harassment within the profession [Internet]. 2017 Available from: <u>https://www.wma.net/policies-post/wma-statement-on-bullying-and-harassment-within-the-profession/</u> [Accessed Mar 1, 2019].

- 29. Royal College of Physicians and Surgeons of Canada. *Royal College Position statement on intimidation and harassment in accreditation standards.* Royal College of Physicians and Surgeons of Canada; 2018.
- 30. University of Toronto Postgraduate Medical Education. *Guidelines for addressing intimidation, harassment and other kinds of unprofessional or disruptive behaviour in postgraduate medical education.* 2012.
- 31. Memorial University of Newfoundland. Issues related to intimidation, bullying, harassment and sexual harassment in the faculty of medicine, memorial university: unit assessment report [Internet]. 2018 Available from: <u>https://www.med.mun.ca/Medicine/Leadership/Offic</u> <u>e-of-the-Dean/FOM-UNIT-ASSESSMENT-2018.aspx</u> [Accessed Mar 1, 2019].
- Queen's University Postgraduate Medical Education. *Resident harassment policy* [Internet]. 2013 Available from: <u>https://meds.queensu.ca/sites/default/files/inline-files/FINAL_Resident_Harassment_Policy.pdf</u> [Accessed Mar 1, 2019].
- Best CL, Smith DW, Raymond JR, Greenberg RS, Crouch RK. Preventing and responding to complaints of sexual harassment in an academic health center: a 10-year review from the Medical University of South Carolina. *Acad Med J* Assoc Am Med Coll. 2010 Apr;85(4):721–7. <u>https://doi.org/10.1097/ACM.0b013e3181d27fd0</u>
- 34. Resident Doctors of Canada. *National resident survey* [Internet]. 2012. Available from: <u>https://residentdoctors.ca/publications/national-</u> <u>resident-survey/nrs-2012/</u> [Accessed Mar 1, 2019]
- 35. Resident Doctors of Canada. *National resident survey* [Internet]. 2018. Available from: <u>https://residentdoctors.ca/wp-</u> <u>content/uploads/2018/10/National-Resident-Survey-</u> 2018-R8.pdf [Accessed Mar 1, 2019]
- 36. Fnais N, Soobiah C, Chen MH, Lillie E, Perrier L, Tashkhandi M, et al. Harassment and discrimination in medical training: a systematic review and metaanalysis. Acad Med J Assoc Am Med Coll. 2014 May;89(5):817-27. https://doi.org/10.1097/ACM.00000000000200
- Iorio-Morin C, Ahmed SU, Bigder M, Dakson A, Elliott C, Guha D, et al. Demographics, interests, and quality of life of Canadian neurosurgery residents. *Can J Neurol Sci J Can Sci Neurol.* 2018;45(2):214-20. <u>https://doi.org/10.1017/cjn.2017.263</u>
- 38. Huang Y, Chua TC, Saw RPM, Young CJ. Discrimination, bullying and harassment in surgery: a systematic

review and meta-analysis. World J Surg. 2018 Jul 3; https://doi.org/10.1007/s00268-018-4716-5

- Shohani M. Strategies of Iranian nurses to overcome professional discrimination: An explorative qualitative study. *Nurs Ethics*. 2019 Feb;26(1):235-47. https://doi.org/10.1177/0969733017700233
- Longhurst C. Evidence of discrimination against BME nurses revealed. *Nurs Manag*. Harrow Lond Engl 1994.
 2017 Apr 27;24(2):8-9. <u>https://doi.org/10.7748/nm.24.2.8.s8</u>
- DiBaise M, Tshuma L, Ryujin D, LeLacheur S. Perceived discrimination, harassment, and abuse in physician assistant education: a pilot study. J Physician Assist Educ Assoc. 2018 Jun;29(2):77-85. <u>https://doi.org/10.1097/JPA.000000000000192</u>
- Lee D, Muslin I, McInerney M. Perceived racial discrimination among home health aides: evidence from a national survey. J Health Hum Serv Adm. 2016;38(4):414–37.
- 43. Forsythe B. Discrimination in Social Work—An Historical Note. *Br J Soc Work*. 1995 Feb 1;25(1):1–16.
- Liberati A, Altman DG, Tetzlaff J, Mulrow C, Gøtzsche PC, Ioannidis JPA, et al. The PRISMA statement for reporting systematic reviews and meta-analyses of studies that evaluate health care interventions: explanation and elaboration. *PLOS Med.* 2009 Jul 21;6(7):e1000100. https://doi.org/10.1371/journal.pmed.1000100
- Benzies KM, Premji S, Hayden KA, Serrett K. State-ofthe-evidence reviews: advantages and challenges of including grey literature. Worldviews Evid Based Nurs. 2006 Jun 1;3(2):55–61. <u>https://doi.org/10.1111/j.1741-6787.2006.00051.x</u>
- Dobbins M, Robeson P, Jetha NJ, DesMeules M. Grey literature: a methodology for searching the grey literature for effectiveness evidence syntheses related to public health - a report from Canada. *Health Inf.* 2008 Apr;17(1):9.
- Ouzzani M, Hammady H, Fedorowicz Z, Elmagarmid A. Rayyan — a web and mobile app for systematic reviews. Syst Rev. 2016;5(210). <u>https://doi.org/10.1186/s13643-016-0384-4</u>
- Hoy D, Brooks P, Woolf A, Blyth F, March L, Bain C, et al. Assessing risk of bias in prevalence studies: modification of an existing tool and evidence of interrater agreement. J Clin Epidemiol. 2012 Sep;65(9):934–9. https://doi.org/10.1016/j.jclinepi.2011.11.014
- Bahji A, Mazhar MN, Hudson CC, Nadkarni P, MacNeil BA, Hawken E. Prevalence of substance use disorder comorbidity among individuals with eating disorders: A systematic review and meta-analysis. *Psychiatry Res.* 2019 Mar 1;273:58–66. https://doi.org/10.1016/j.psychres.2019.01.007

- Chen SSJ, Nadarajah A, Banfield L, Fleming A, Thabane L, Portwine C, et al. Evaluating the prevalence of diabetes mellitus subtypes in childhood cancer survivors: a systematic review protocol. *Adolesc Health Med Ther.* 2019;10:59–65. https://doi.org/10.2147/AHMT.S199449
- 51. Tobasía-Hege C, Pinart M, Madeira S, Guedes A, Reveiz L, Valdez-Santiago R, et al. [Disrespect and abuse during childbirth and abortion in Latin America: systematic review and meta-analysisDesrespeito e maus-tratos durante o parto e o aborto na América Latina: revisão sistemática e meta-análise]. Rev Panam Salud Publica Pan Am J Public Health. 2019;43:e36. https://doi.org/10.26633/RPSP.2019.36
- Bott S, Guedes A, Ruiz-Celis AP, Mendoza JA. Intimate partner violence in the Americas: a systematic review and reanalysis of national prevalence estimates. Rev Panam Salud Publica Pan Am J Public Health. 2019;43:e26. https://doi.org/10.26633/RPSP.2019.26
- Harder T. Some notes on critical appraisal of prevalence studies: Comment on: "The development of a critical appraisal tool for use in systematic reviews addressing questions of prevalence." *Int J Health Policy Manag.* 2014 Oct;3(5):289-90. https://doi.org/10.15171/ijhpm.2014.99
- Foster MJ, Shurtz S. Making the Critical Appraisal for Summaries of Evidence (CASE) for evidence-based medicine (EBM): critical appraisal of summaries of evidence. J Med Libr Assoc JMLA. 2013 Jul;101(3):192-8. https://doi.org/10.3163/1536-5050.101.3.008
- 55. Zapf A, Castell S, Morawietz L, Karch A. Measuring inter-rater reliability for nominal data - which coefficients and confidence intervals are appropriate? *BMC Med Res Methodol*. 2016 05;16:93. <u>https://doi.org/10.1186/s12874-016-0200-9</u>
- 56. Munn Z, Moola S, Riitano D, Lisy K. The development of a critical appraisal tool for use in systematic reviews addressing questions of prevalence. Int J Health Policy Manag. 2014 Aug;3(3):123-8. https://doi.org/10.15171/ijhpm.2014.71
- 57. Franco F, Di Napoli A. Reliability Assessment of a Measure: The Kappa Statistic. *G Tec Nefrol E Dialitiche*. 2016 Oct 1;28(4):289-92. <u>https://doi.org/10.5301/GTND.2016.16402</u>
- Wallace B, Dahabreh I, Trikalinos T, Lau J, Trow P, Schmid C. Open meta analyst: Closing the gap between methodologists and end-users: R as a computational back-end. J Stat Softw [Internet]. 2012;49(5). https://doi.org/10.18637/jss.v049.i05
- 59. Higgins JPT, Thompson SG. Quantifying heterogeneity in a meta-analysis. Stat Med. 2002 Jun 15;21(11):1539-58. https://doi.org/10.1002/sim.1186
- 60. Miller JJ. The Inverse of the Freeman Tukey Double Arcsine Transformation. *Am Stat.* 1978 Nov

1;32(4):138-138.

https://doi.org/10.1080/00031305.1978.10479283

- Rücker G, Schwarzer G, Carpenter J. Arcsine test for publication bias in meta-analyses with binary outcomes. *Stat Med.* 2008;27(5):746-63. <u>https://doi.org/10.1002/sim.2971</u>
- Studebaker Gerald A. A "rationalized" arcsine transform. J Speech Lang Hear Res. 1985 Sep 1;28(3):455-62. https://doi.org/10.1044/jshr.2803.455
- Furukawa TA, Barbui C, Cipriani A, Brambilla P, Watanabe N. Imputing missing standard deviations in meta-analyses can provide accurate results. *J Clin Epidemiol.* 2006 Jan 1;59(1):7-10. <u>https://doi.org/10.1016/j.jclinepi.2005.06.006</u>
- 64. Smith TC, Spiegelhalter DJ, Thomas A. Bayesian approaches to random-effects meta-analysis: A comparative study. *Stat Med*. 1995;14(24):2685-99. https://doi.org/10.1002/sim.4780142408
- Fanelli D. How many scientists fabricate and falsify research? a systematic review and meta-analysis of survey data. *PLOS ONE*. 2009 May 29;4(5):e5738. <u>https://doi.org/10.1371/journal.pone.0005738</u>
- 66. vanIneveld CH, Cook DJ, Kane SL, King D. Discrimination and abuse in internal medicine residency. The Internal Medicine Program Directors of Canada. J Gen Intern Med. 1996 Jul;11(7):401-5. <u>https://doi.org/10.1007/BF02600186</u>
- Cook DJ, Liutkus JF, Risdon CL, Griffith LE, Guyatt GH, Walter SD. Residents' experiences of abuse, discrimination and sexual harassment during residency training. McMaster University Residency Training Programs. *CMAJ Can Med Assoc J.* 1996 Jun 1;154(11):1657–65.
- 68. Cools O, Hebbrecht K. Training in psychiatry in Belgium through the eyes of the trainee. *Tijdschr Voor Psychiatr.* 2019;61(3):153–8.
- Karageorge A, Llewellyn A, Nash L, Maddocks C, Kaldelis D, Sandhu H, et al. Psychiatry training experiences: a narrative synthesis. Australas Psychiatry Bull *R Aust N Z Coll Psychiatr.* 2016 Jun;24(3):308-12. https://doi.org/10.1177/1039856216646233
- 70. Schwartz AC, Frank A, Welsh JW, Blankenship K, DeJong SM. Addictions training in general psychiatry training programs: current gaps and barriers. Acad Psychiatry J Am Assoc Dir Psychiatr Resid Train Assoc Acad Psychiatry. 2018 Oct;42(5):642-7. https://doi.org/10.1007/s40596-018-0950-2
- 71. Tibbo P, de Gara CJ, Blake TM, Steinberg C, Stonehocker B. Perceptions of intimidation in the psychiatric educational environment in Edmonton, Alberta. Can J Psychiatry Rev Can Psychiatr. 2002 Aug;47(6):562-7. https://doi.org/10.1177/070674370204700609

- 72. Jagsi R, Griffith KA, Jones R, Perumalswami CR, Ubel P, Stewart A. Sexual harassment and discrimination experiences of academic medical faculty. *JAMA*. 2016 May 17;315(19):2120-1. https://doi.org/10.1001/jama.2016.2188
- 73. Jorgenson LM, Wahl KM. Workplace sexual harassment: incidence, legal analysis, and the role of the psychiatrist. *Harv Rev Psychiatry*. 2000 Aug;8(2):94-8. <u>https://doi.org/10.1080/hrp 8.2.94</u>
- 74. Morgan J, Porter S. Sexual harassment of psychiatric trainees: experiences and attitudes. *Postgrad Med J*. 1999 Jul;75(885):410-3. https://doi.org/10.1136/pgmj.75.885.410
- Roberts LW, Dority K, Balon R, Louie AK, Beresin EV, Coverdale JH. Academic psychiatry's role in addressing campus sexual assault. *Acad Psychiatry*. 2016 Aug 1;40(4):567-71. <u>https://doi.org/10.1007/s40596-016-0543-x</u>
- Medscape. Psychiatrists rank in bottom third for income [Internet]. Available from: <u>http://www.medscape.com/viewarticle/803192</u> [Accessed Mar 11, 2019].
- 77. PayScale. Average psychiatrist salary in canada [Internet]. Available from: <u>https://www.payscale.com/research/CA/Job=Psychia</u> <u>trist/Salary</u> [Accessed Mar 11, 2019].
- 78. The Globe and Mail. How much are Canadian doctors paid? Available from: <u>https://www.theglobeandmail.com/life/health-and-fitness/health/how-much-are-canadian-doctors-paid/article7750697/</u> [Accessed Mar 11, 2019].
- 79. Kealy D, Halli P, Ogrodniczuk JS, Hadjipavlou G. Burnout among canadian psychiatry residents: a national survey. Can J Psychiatry. 2016 Nov 1;61(11):732-6. <u>https://doi.org/10.1177/0706743716645286</u>
- Behnam M, Tillotson RD, Davis SM, Hobbs GR. Violence in the emergency department: a national survey of emergency medicine residents and attending physicians. J Emerg Med. 2011;40(5):565-79. <u>https://doi.org/10.1016/j.jemermed.2009.11.007</u>
- Black KJ, Compton WM, Wetzel M, Minchin S, Farber NB, Rastogi-Cruz D. Assaults by patients on psychiatric residents at three training sites. *Psychiatr Serv.* 1994 Jul 1;45(7):706-10. <u>https://doi.org/10.1176/ps.45.7.706</u>
- Cohen JS, Patten S. Well-being in residency training: a survey examining resident physician satisfaction both within and outside of residency training and mental health in Alberta. *BMC Med Educ*. 2005 Jun 22;5:21. <u>https://doi.org/10.1186/1472-6920-5-21</u>
- Cohen JS, Leung Y, Fahey M, Hoyt L, Sinha R, Cailler L, et al. The happy docs study: a Canadian Association of Interns and Residents well-being survey examining

resident physician health and satisfaction within and outside of residency training in Canada. *BMC Res Notes*. 2008 Oct 29;1:105. https://doi.org/10.1186/1756-0500-1-105

- Deringer E, Caligor E. Supervision and Responses of Psychiatry Residents to Adverse Patient Events. Acad Psychiatry. 2014 Dec 1;38(6):761-7. https://doi.org/10.1007/s40596-014-0151-6
- Vogel L. Canadian medical residents report pervasive harassment, crushing workloads. CMAJ. 2018 Nov 19;190(46):E1371-E1371. <u>https://doi.org/10.1503/cmaj.109-5678</u>
- Rosen LN, Martin L. Personality characteristics that increase vulnerability to sexual harassment among U.S. army soldiers. *Mil Med.* 2000 Oct 1;165(10):709-13. <u>https://doi.org/10.1093/milmed/165.10.709</u>
- Neville FG, Goodall CA, Williams DJ, Donnelly PD. Sexual assault and harassment, perceived vulnerability, and association with alcohol use in a student population: a cross-sectional survey. *The Lancet*. 2014 Nov 19;384:S56. <u>https://doi.org/10.1016/S0140-6736(14)62182-6</u>
- Kwok S, Ostermeyer B, Coverdale J. A systematic review of the prevalence of patient assaults against residents. J Grad Med Educ. 2012 Sep;4(3):296-300. <u>https://doi.org/10.4300/JGME-D-11-00184.1</u>
- Psychiatric Times. Speaking Up: Sexual harassment in the medical setting [Internet]. Available from: <u>https://www.psychiatrictimes.com/couch-</u> <u>crisis/speaking-sexual-harassment-medical-setting</u> [Accessed Mar 11, 2019].
- Camargo A, Liu L, Yousem DM. Sexual harassment in radiology. J Am Coll Radiol JACR. 2017 Aug;14(8):1094-9. <u>https://doi.org/10.1016/j.jacr.2017.02.054</u>
- Crebbin W, Campbell G, Hillis DA, Watters DA. Prevalence of bullying, discrimination and sexual harassment in surgery in Australasia. ANZ J Surg. 2015 Dec;85(12):905-9. <u>https://doi.org/10.1111/ans.13363</u>
- 92. Tepper RJ, White CG. Workplace Harassment in the Academic Environment. *St Louis Univ Law J.* 2011 2012;56:81.
- 93. 93. Kastl MA, Kleiner BH. New developments concerning discrimination and harassment in universities. Int J Sociol Soc Policy. 2001 Sep 1;21(8/9/10):156-64. https://doi.org/10.1108/01443330110789916
- 94. Fitzgerald LF, Shullman SL, Bailey N, Richards M, Swecker J, Gold Y, et al. The incidence and dimensions of sexual harassment in academia and the workplace. J Vocat Behav. 1988 Apr 1;32(2):152-75. <u>https://doi.org/10.1016/0001-8791(88)90012-7</u>
- 95. PhD DE van R, PhD SAM, FRSC. Sexual Harassment in Academia: A Hazard to Women's Health. *Women*

Health. 1999 Feb 5;28(2):33-54. https://doi.org/10.1300/J013v28n02 03

- 96. Paludi M, Nydegger R, Desouza E, Nydegger L, Dicker KA. International perspectives on sexual harassment of college students: the sounds of silence. *Ann N Y Acad Sci.* 2006 Nov;1087:103-20. <u>https://doi.org/10.1196/annals.1385.012</u>
- 97. Bergman ME, Langhout RD, Palmieri PA, Cortina LM, Fitzgerald LF. The (un)reasonableness of reporting: antecedents and consequences of reporting sexual harassment. J Appl Psychol. 2002 Apr;87(2):230-42. <u>https://doi.org/10.1037/0021-9010.87.2.230</u>
- 98. Llewellyn A, Karageorge A, Nash L, Li W, Neuen D. Bullying and sexual harassment of junior doctors in New South Wales, Australia: rate and reporting outcomes. Aust Health Rev Publ Aust Hosp Assoc. 2018 Feb 16; https://doi.org/10.1071/AH17224
- 99. Phillips SP. The growing number of female physicians: meanings, values, and outcomes. *Isr J Health Policy Res.* 2013 Dec 19;2:47. <u>https://doi.org/10.1186/2045-4015-2-47</u>
- 100. Jefferson L, Bloor K, Maynard A. Women in medicine: historical perspectives and recent trends. *Br Med Bull.* 2015 Jun 1;114(1):5-15. https://doi.org/10.1093/bmb/ldv007
- 101. Centers A of AH, Evans CH, Colleges A of AM, Colburn L, Medicine I of, Stith AY, et al. The right thing to do, the smart thing to do: enhancing diversity in health professions -- summary of the symposium on diversity

in health professions in honor of Herbert W. Nickens, M.D. National Academies Press; 2001. 377 p.

- 102. Salsberg ES, Forte GJ. Trends in the physician workforce, 1980-2000. *Health Aff (Millwood*). 2002 Sep 1;21(5):165-73. https://doi.org/10.1377/hlthaff.21.5.165
- 103. Vukovich MC. The prevalence of sexual harassment among female family practice residents in the United States. *Violence Vict.* 1996;11(2):175-80. <u>https://doi.org/10.1891/0886-6708.11.2.175</u>
- 104. Holroyd-Leduc JM, Straus SE. #MeToo and the medical profession. *CMAJ Can Med Assoc J J Assoc Medicale Can*. 2018 Aug 20;190(33):E972-3. https://doi.org/10.1503/cmaj.181037
- 105. Satenstein G. Tread carefully with #MeToo in the medical profession. *CMAJ Can Med Assoc J J Assoc Medicale Can*. 2018 Dec 3;190(48):E1423. https://doi.org/10.1503/cmaj.70919
- 106. Lent BP, Herbert CP. Considering context within #MeToo and the medical profession. *CMAJ Can Med Assoc J J Assoc Medicale Can*. 2018 Nov 26;190(47):E1395. https://doi.org/10.1503/cmaj.70811
- 107. Bahji A. The emerging epidemic of male me-too: response to men's mental health: beyond victim blaming. *Can J Psychiatry*. 2018 Dec 1;63(12):852-852. https://doi.org/10.1177/0706743718805751

Appendices

Appendix A: Types, definitions and examples of Intimidation, Harassment, and Discrimination
(IHD) terminology

Type of IHD	Examples			
Verbal	Shouting or raising one's voice			
	Ridicule			
	Constant interruption and refusing to listen			
	Singling someone out for grilling or interrogation			
Sexual	Disrespectful jokes or banter about sex			
	Comments about someone's physical appearance or sexual			
	attractiveness			
Physical	Unwelcome physical contact			
	Physical intimidation/harassment, e.g. pushing, punching, slapping,			
	threatening gestures, or throwing objects at an individual			
Work as Punishment	Unjust assignment of duties			
	Overloading someone with work			
	Education/service imbalance e.g. contractual infractions, inadequate			
	supervision, excessive service load or service assignment without			
	educational merit			
Academic	Being asked to carry out some personal services unrelated to patient			
	care or educational activities			
	Questions/queries were intentionally not answered			
	You were threatened with failure or giving poor evaluations for			
	reasons unrelated to your academic performance			
Loss of Privileges or Opportunities	Privileges/opportunities taken away unfairly or in ways that are not			
	related to resident's performance			
Retaliation/Recrimination	Reprisal or threat of reprisal for negative feedback of staff, program			
	or service, including the lodging of a complaint or grievance			
Other	Economic abuse			
Repeated	Situations where residents perceive more than one instance of			
	intimidation, harassment or discrimination			
Risk Factors/Basis for IHD	Examples			
Gender	Comments about one's gender identity or gender expression			
	Sexist teaching materials			
Tue in in a Status	Punitive measures and favoritism based on gender			
Training Status	Intimidation, harassment or discrimination on the basis of the			
	resident's rank (e.g., postgraduate year 1 versus a postgraduate year			
Sexual Orientation	5), relying on intrinsic hierarchical systems			
	Homophobic remarks			
	Assumptions on the basis of the residents' perceived sexual orientation			
Ethnicity	Racial epithets or slurs			
	Negative stereotypes about a particular ethnic group			
Culture	Disparagement of someone's cultural or religious devotions			
Language	Rude or disparaging remarks on the basis of someone's first language			
Lungwage	or perceived difficulty with the native language			
Other	Physical appearance, location of training, region of training			
Utilei	ר וויאונמו מטרב וטנמנוטוו טו נומוווווצ, ובצוטוו טו נומוווווצ			

Appendix B: Literature search strategy

PubMed: inception to May 28, 2019

1 ((((resident) OR trainees) OR intern)) AND ((((intimidation) OR harassment) OR discrimination))) 678

OVID MEDLINE: inception to May 28, 2019

1	exp "Internship and Residency"/	45,936
2	exp Sexual Harassment/ or harassment.mp. or exp Bullying/	6,873
3	violence.mp. or exp Violence/	106,650
4	intimidation.mp.	510
5	discrimination.mp. or exp "Discrimination (Psychology)"/	138,628
6	2 or 3 or 4 or 5	249,378
7	1 and 6	490

OVID EMBASE: inception to May 28, 2019

1	resident physician.mp. or exp resident/	35,434
2	exp bullying/ or intimidation.mp. or exp violence/	145,170
3	exp non-sexual harassment/ or harassment.mp. or exp harassment/ or exp sexual harassment/	4,786
4	discrimination.mp.	181,619
5	2 or 3 or 4	326,212
6	1 and 5	512

OVID PsycINFO: inception to May 28, 2019

1	Exp Violence/ or exp Bullying/ or exp Harassment/ or exp Threat/ or intimidation.mp	93,572
2	exp DISCRIMINATION/ or discrimination.mp.	98,304
3	exp Medical Residency/ or resident physician.mp.	4,394
4	1 or 2	190,243
5	3 and 4	78

Allied and Complementary Medicine (AMED): inception to May 28, 2019

1	resident physician.mp.	9
2	resident.mp.	533
3	medical resident.mp.	5
4	Physicians/ or physicians.mp.	4,837

Canadian Medical Education Journal 2020 11(1)

5	1 or 2 or 3 or 4	5,293
6	intimidation.mp.	15
7	Sexual harassment/ or harassment.mp.	75
8	Discrimination/ or discrimination.mp.	996
9	Violence/ or violence.mp.	733
10	bullying.mp.	98
11	6 or 7 or 8 or 9 or 10	1,852
12	5 and 11	24

Cochrane Library: inception to May 28, 2019

1	resident physician.mp. [mp=title, short title, abstract, full text, keywords, caption text]	6
2	resident.mp. [mp=title, short title, abstract, full text, keywords, caption text]	206
3	physician.mp. [mp=title, short title, abstract, full text, keywords, caption text]	1,779
4	intimidation.mp. [mp=title, short title, abstract, full text, keywords, caption text]	7
5	harassment.mp. [mp=title, short title, abstract, full text, keywords, caption text]	11
6	discrimination.mp. [mp=title, short title, abstract, full text, keywords, caption text]	188
7	bullying.mp. [mp=title, short title, abstract, full text, keywords, caption text]	28
8	violence.mp. [mp=title, short title, abstract, full text, keywords, caption text]	248
9	1 or 2 or 3	1,918
10	4 or 5 or 6 or 7 or 8	426
11	9 and 10	87

CINAHL: inception to May 28, 2019

1	(MH "Interns and Residents") OR "resident physician" OR (MH "Physicians")	59,139
2	"intimidation"	332
3	(MH "Sexual Harassment") OR (MH "Cyberbullying") OR (MH "Bullying") OR "harassment"	9523
4	(MH "Discrimination") OR "discrimination" OR (MH "Sexism") OR (MH "Racism") OR (MH "Ageism") OR (MH "Discrimination, Employment")	35,120
5	2 or 3 or 4	44,163
6	1 and 5	444

ProQuest: inception to May 29, 2019

1	"resident physician" AND ("intimidation" OR "harassment" OR "discrimination")	928	
---	---	-----	--

Appendix C: Data coding guide

Study characteristics

- Author(s)
- Year
- Country
- Study Design & Format
- Surveying Institution (university, organization)
- Surveyed Distribution
- Total (n)
- Responder (n)
- Response rate (%)
- Were definitions of IHD included? (yes/no)
- What types of IHD were reported? (types)

Resident characteristics

- Specialty (descriptor)
- Male responders (n)
- Female responders (n)
- Domestic medical graduates (n)
- PGY1 (n)
- PGY2 (n)
- PGY3 (n)
- PGY4 (n)
- PGY5+ (n)
- Age (mean)
- Age (SD)

Baseline measures

- Were work hours measured/reported? (yes/no)
- Was a measurement/metric of stress/distress reported? (yes/no)
- Top contributing factors for stress (descriptor)

Primary outcomes: prevalence of IHD by types

- Overall IHD (n)
- Verbal IHD (n)
- Sexual IHD (n)
- Physical IHD (n)
- Work as punishment IHD (n)
- Academic IHD (n)
- Loss of Privileges/Opportunities IHD (n)
- Retaliation/Recrimination IHD (n)
- Other IHD (n)
- Repeat IHD (n)

Secondary outcomes: Sources of IHD

• Staff Physicians (n)

- Nurses (n)
- Residents (n)
- Medical Students (n)
- Patients (n)
- Families (n)
- Other Staff (n)

Secondary outcomes: basis/risk factors for IHD

- Gender (n)
- Training Status (n)
- Sexual Orientation (n)
- Ethnicity (n)
- Culture (n)
- Language (n)
- Other (n)

Secondary outcomes: Reporting IHD

- Awareness of Reporting Infrastructure (n)
- Number who Actually Reported IHD (n)
- Top Barriers to Reporting

Secondary: Impact on resident health

- What impact metrics were reported?
- General Satisfaction/Quality of Life Good (n)
- Self-Rated MH Fair/Poor (n)
- Was MH Screening Done? (yes/no)

Secondary: Resources identified by residents/proposed by study

- IHD-specific Education/Training (yes/no)
- IHD-specific Policies/Infrastructure/Administration Changes (yes/no)
- Access to Supports (yes/no)
- Wellness (yes/no)
- Access to an Ombudsperson (yes/no)
- Access to a Family Physician/GP (yes/no)
- Access to Psychology/Psychiatry (yes/no)
- Career Advice (yes/no)
- Financial Advice (yes/no)

Appendix D. Raw data

Available from authors upon request.

Appendix E. Risk of bias tool definitions

External Validity

- 1. Was the study's target population a close representation of the national population in relation to relevant variables?
- 2. Was the sampling frame a true or close representation of the target population?
- 3. Was some form of random selection used to select the sample, OR was a census undertaken?
- 4. Was the likelihood of nonresponse bias minimal?

Internal Validity

- 5. Were data collected directly from the subjects (as opposed to a proxy)?
- 6. Was an acceptable case definition used in the study?
- 7. Was the study instrument that measured the parameter of interest shown to have validity and reliability?
- 8. Was the same mode of data collection used for all subjects?
- 9. Was the length of the shortest prevalence period for the parameter of interest appropriate?
- 10. Were the numerator(s) and denominator(s) for the parameter of interest appropriate?

<u>Overall</u>

11. Summary item on the overall risk of study bias.

Appendix F. Risk of bias assessment

Study	Population	Sample	Randomization	Response	Collection	Definition	Instrument	Consistency	Duration	Parameter	Total	Rating
Acik et al. 2008	0	0	1	0	0	0	1	0	0	0	2	Low
Al-Shafaee et al. 2013	0	0	1	0	0	0	1	0	0	0	2	Low
Alimohammadi et al. 2013	0	0	1	0	0	0	1	0	0	0	2	Low
Baldwin et al. 1996	0	0	0	0	0	0	1	0	0	0	1	Low
Baldwin et al. 1997	0	0	1	0	0	0	1	0	0	0	2	Low
Baldwin et al. 1994	0	0	1	0	0	0	1	0	0	0	2	Low
Barlow & Rizzo 1997	0	0	0	1	0	0	1	0	0	0	2	Low
Behnam et al. 2011	0	0	0	0	0	1	1	0	0	0	2	Low
Black et al. 1994	1	0	1	0	0	1	1	0	0	0	4	Mod
Carr et al. 1991	0	0	1	0	0	0	0	0	0	0	1	Low
Chadaga et al. 2016	0	0	0	0	0	0	1	0	0	0	1	Low
Chaimowitz & Moscovitch 1991	0	0	1	0	0	0	0	0	0	0	1	Low
Cohen & Patten 2005	1	0	1	0	0	1	0	0	0	0	3	Mod
Cohen et al. 2008	0	0	1	1	0	1	0	0	0	0	3	Mod
Cook et al. 1996	1	0	1	0	0	0	0	0	0	0	2	Low
Crutcher et al. 2011	1	0	1	0	0	0	0	1	0	0	3	Mod
Daugherty et al. 1998	0	0	0	0	0	0	1	0	0	0	1	Low
Deringer & Caligor 2014	1	0	1	0	0	1	1	0	0	0	4	Mod
Dvir et al. 2001	0	0	0	1	0	0	1	0	0	0	2	Low
Fink et al. 1991	1	0	1	1	0	0	1	0	0	0	4	Mod
Finucane & O'Dowd 2005	0	0	1	0	0	0	1	0	0	0	2	Low
Fnais et al. 2003	0	0	1	0	0	0	1	0	0	0	2	Low
Gray 1989	0	0	1	0	0	0	1	0	0	0	2	Low
Hoosen & Callaghan 2004	0	0	1	0	0	0	1	0	0	0	2	Low
Hostiuc et al. 2014	1	0	1	0	0	0	1	0	0	0	3	Mod
Judy & Veselik 2009	0	0	1	1	0	0	1	0	0	0	3	Mod
Keeley et al. 2005	0	0	1	0	0	0	1	0	0	0	2	Low
Komaromy et al. 1993	1	0	1	0	0	0	1	0	0	0	3	Mod
Kozlowska et al. 1997	0	0	1	0	0	0	1	0	0	0	2	Low
Li et al. 2010	1	0	1	0	0	0	1	0	0	0	3	Mod
Mackin 2001	0	0	1	0	0	0	1	0	0	0	2	Low
McNamara et al. 1995	0	0	0	0	0	0	1	0	0	0	1	Low
Milstein 1987	1	0	1	0	0	0	1	0	0	0	3	Mod
Milstein et al. 1987	1	0	1	0	0	0	1	0	0	0	3	Mod
Morgan & Porter 1999	0	0	0	0	0	0	1	0	0	0	1	Low
Nagata-Kobayashi et al. 2009	0	0	1	0	0	0	0	0	0	0	1	Low
Ogunsemi et al. 2010	1	0	1	0	0	0	0	0	0	0	2	Low
Paice & Smith 2009	0	0	1	0	0	0	1	0	0	0	2	Low
Paice et al. 2004	0	0	1	0	0	0	0	0	0	0	1	Low
Pieters et al. 2005	0	0	1	0	0	0	0	0	0	0	1	Low
Quine 2002	0	0	0	0	0	0	1	0	0	0	1	Low
RDoC 2011	0	0	1	1	0	0	0	0	0	0	2	Low
RDoC 2012	0	0	1	1	0	0	0	0	0	0	2	Low
	2	•	-	-		5	~	~	2	~	-	2000

Canadian Medical Education Journal 2020 11(1)

Study	Population	Sample	Randomization	Response	Collection	Definition	Instrument	Consistency	Duration	Parameter	Total	Rating
RDoC 2013	0	0	1	1	0	0	0	0	0	0	2	Low
RDoC 2018	0	0	1	1	0	0	0	0	0	0	2	Low
Recupero et al. 2005	1	0	1	0	0	0	1	0	0	0	3	Mod
Ruben et al. 1989	1	0	1	0	0	0	1	0	0	0	3	Mod
Schnapp et al. 2016	1	0	1	0	0	0	0	0	0	0	2	Low
Schwartz & Park 1999	0	0	0	1	0	0	0	0	0	0	1	Low
Vaninevald et al. 1996	0	0	1	0	0	0	0	1	0	0	2	Low
Vukovic et al. 1996	0	0	1	0	0	0	0	0	0	0	1	Low
Walter et al. 2003	0	0	1	1	0	0	1	0	0	0	3	Mod